
Lustre-WAN: Enabling Distributed Workflows in Astrophysics

Scott Michael scamicha@indiana.edu

April 2011

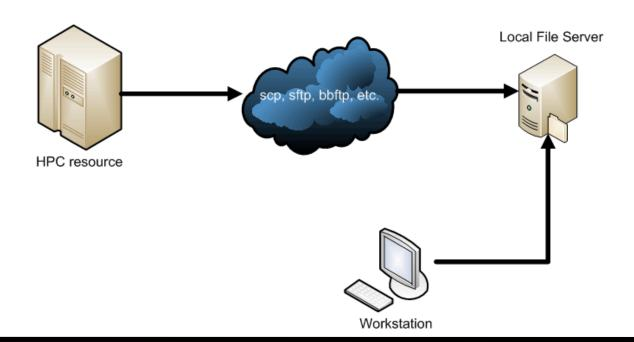


Studying Planet Formation



Our Workflow Before Using Lustre-WAN

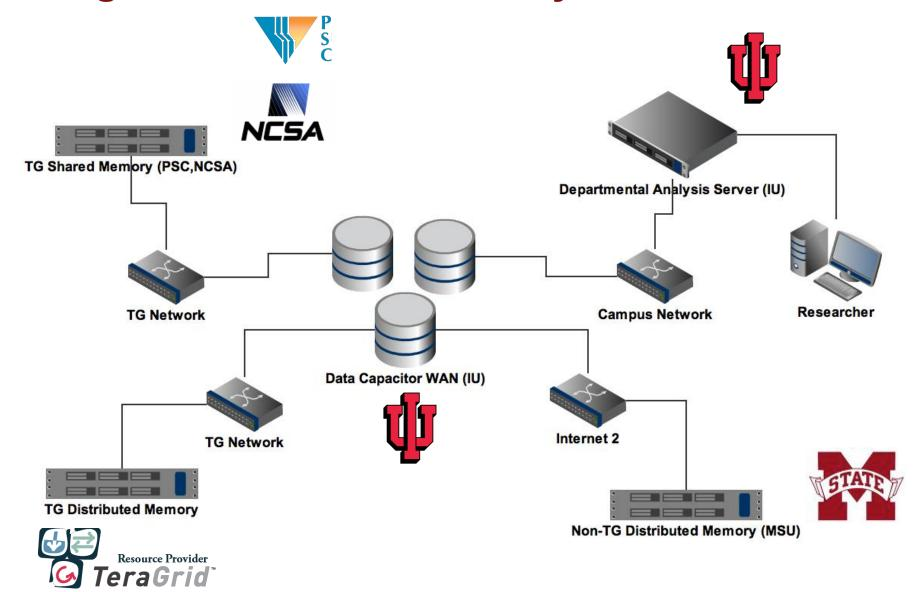
- Our workflow has three parts
 - Simulation shared memory
 - Analysis distributed memory
 - Visualization proprietary software with interactivity
- In the past we have transferred data between HPC resources, stored the data locally, and performed analysis and visualization



Using a Central Lustre File System

- Using Indiana University's Lustre based Data Capacitor WAN file system different systems in separate parts of the workflow can all access the same data
 - Data generated by SGI Altix
 - 4 simulations on NCSA's Cobalt
 - 6 simulations on PSC's Pople
 - Data analyzed by departmental resources and distributed memory machines
 - Indiana University's Big Red and Quarry
 - Mississippi State University's Raptor and Talon
 - Data visualization by departmental machines
 - Indiana University IDL license

Using a Central Lustre File System



Use Cases for Lustre WAN

- Many cases where researcher needs resources outside a single data center
 - This is increasingly common in the TeraGrid
 - A user needs to use heterogeneous resources
 - Shared and Distributed Memory
 - GPUs
 - Visualization systems
 - A researcher needs to capture instrument data
 - A researcher needs to migrate to a different system
- Ideally every user can access all his data from any resource all the time

Thanks To

- DC Team
 - Steve Simms
 - Josh Walgenbach
 - Justin Miller
 - Nathan Heald
 - Eric Isaacson
- IU Research Technologies
 - Matt Link
 - Robert Henschel
 - Tom Johnson

- MSU Research
 - Trey Breckenridge
 - Roger Smith
 - Joey Jones
 - Vince Sanders
 - Greg Grimes
- PSC
- NCSA

This material is based upon work supported by the National Science Foundation under Grant No. CNS-0521433